
Building Highlights

•••••

BUILDING SIZE

540,000 rentable square feet (RSF)

BUILDING HEIGHT



ADDRESS

2012 N Field Street, Dallas, Texas 75202

LOCATION

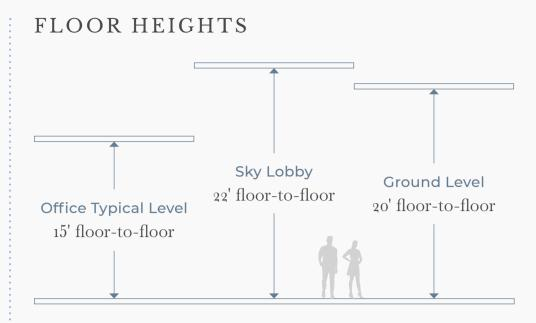
Dallas CBD / Arts District

• At the Southeast corner of N Field Street and Woodall Rogers Freeway

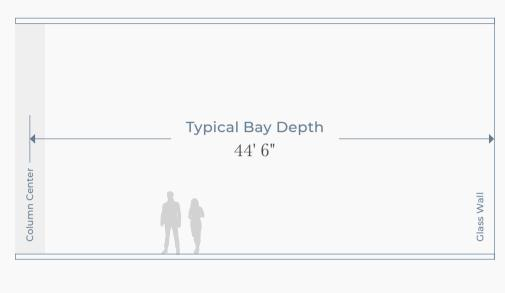
OFFICE SPACE

23 levels

FLOOR SIZES



TYPICAL BAY DEPTH



TYPICAL COLUMN SPACING

30' on center

ELEVATORS

High-speed, destination-dispatch elevators

8	Office mid-rise elevators	Office Level 17 through Office Level 31
4	Office high-rise elevators	Office Level 31 through Office Level 38
	Freight	

16TH-LEVEL SKY LOBBY AND Amenity deck

Approximately 26,051 RSF

- 7,733 SF Tenant Area (leasable space)
- 6,555 SF Conference Center
- 11,763 SF Lounge and Lobby Area
- 17'-22' ceiling height
- Floor-to-ceiling glass
- Panoramic views of Uptown, Downtown and Klyde Warren Park
- One-half-acre Sky Park

AMENITIES

Spacious Tenant Lounge overlooking the Sky Park and Uptown 5-room Conference Center with A/V capabilities 8,900 SF Fitness Facility and Locker Room/Showers One-half-acre Sky Park overlooking the Dallas Urban Core Coffee Service Secured Bike Storage

SECURITY

Private security

- Manned security desk in both lobbies
- 24-hour, 7-days-per-week on-site security
- After hours access control system at building entry point

SUSTAINABILITY (PROJECTED)



LEED Silver certified Constant air purification system (UV-C) Optimized central plant Energy efficient lighting

Level 38	1 8,7 39 RSF
Level 35 36 37	18,755 RSF
Level 34	24,164 RSF
Level 33	24,010 RSF
Level 32	24,912 RSF
Level 31	24,110 RSF
Level 19 21 23 25 27 29	24,786 RSF
Level 18 20 22 24 26 28 30	25,110 RSF
Level 17	22,447 RSF
Level 16	7,733 RSF

2	elevators	Office Level 38
6	Garage to Sky Lobby elevators	All Garage Levels up through Sky Lobby

PARKING

13-Level above grade garage
2.6/1000 RSF parking ratio
Fully structured parking
Podium-style / double helix

CONSTRUCTION

Cast-in-place concrete structure Thermally broken curtainwall system • Insulated glazing and vertical fins

GROUND LEVEL RETAIL

Total of 7,581 SF

• North Retail Space – 3,010 SF

• South Retail Space – 4,571 SF

TEMPERATURE CONTROL

Single path air handler unit with two paths to provide air distribution to floor

Each level will have multiple fan power boxes to provide zone controlling

PROJECT TEAM

Developer and Project Management	Hillwood Urban
Design Architect	Pickard Chilton Architects
Architect of Record	BOKA Powell
Landscape Architect	OJB
Leasing	Hillwood Urban